How do I choose a double room?

Log into ResLife Online: go.sjfc.edu/reslifeonline

Once you are into your account, you will see the screen below and you can start the process.

1. The date and time to select your room will appear on this screen. It will also show you when your access will be shut off. The date and time will show on this screen 12-24 hours before your selection date and time.

Welcome to ResLife Online!

Test Student 1

Housing

- · Housing Application: You submitted this form.
 - Housing Selection Number
 - Select Your Room from 3/XX/20XX 8:00 AM to 3/XX/20XX 9:00 AM



2. On your assigned date, at your assigned time, log back into <u>ResLife Online</u> and you will see the screen below. When the link is red, it is your turn to choose.

You may have to refresh the screen by using your browser buttons or clicking on "my home" at your specific assigned time.

Welcome to ResLife Online!

Test Student 1

Housing

- · Housing Application: You submitted this form.
 - · Housing Selection Number
 - Select Your Room (ends at 3/XX/20XX 9:00 AM)

Your Room Selection Link

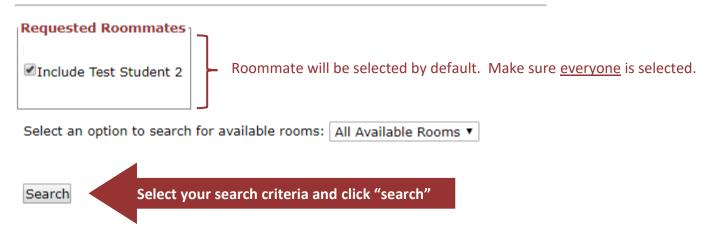
3. At this step, you will confirm that your roommates are selected and proceed to search for a room.

Search for a Room

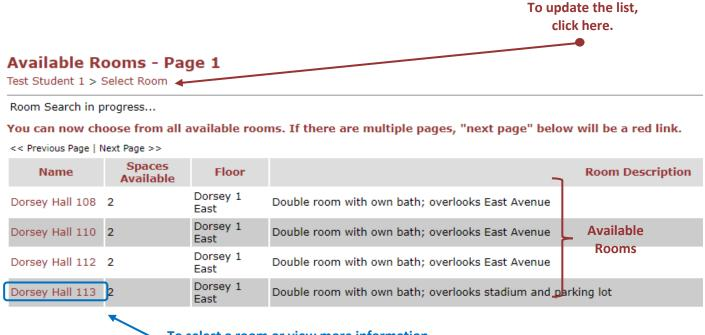
Test Student 1

You are not currently assigned to a room in this term.

You will be shown all rooms that are currently available.



4. You will see your room options in your requested building with brief descriptions of each room. If you do not see any rooms that interest you, you can change your building and room type preferences by returning to the previous screen. You may have multiple pages to look at.



To select a room or view more information about it, click on a building/room number.

5. On this screen, **THE CHOICE YOU ARE MAKING IS FINAL** so choose carefully. The room that you select will be <u>your</u> room.

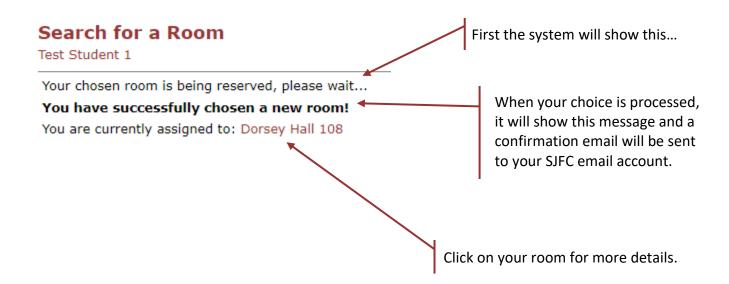


If you need to go back, please click on the red "Room Search Results" link above.

Room Details for Dorsey Hall 108

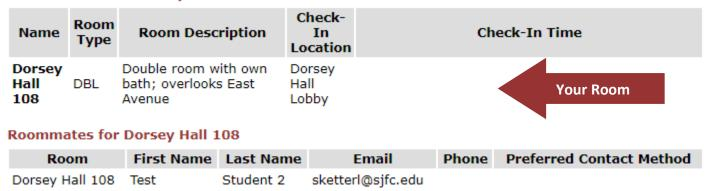


6. The next screen is the confirmation screen that will show you what room you have chosen.



7. View your housing assignment details. Your room is in **bold**.

Room Details for Dorsey Hall 108



If you have any questions, please contact our office at reslife@sjfc.edu or 585-385-8281.